

SUPPLY of ELECTRICITY

SWISS COMPETENCE CENTER for ENERGY RESEARCH

SCCER-SoE Annual Conference 2016

Deep Borehole Seismometer Demonstrator

Charles Praplan, Christian Cachelin, Joseph Moerschell HES-SO Valais-Wallis, Rawyl 47, 1950 Sion

2km+

Energy Swiss Competence Centers for Energy Research
Schweizerische Eidgenossenschaft Confédération suisse Confederazione Svizzera Confederazione Svizzera Confederazion svizra
Swiss Confederation
Swiss Confederation
Commission for Technology and Innovation CTI
Hesses Confederation
School of Confederation

In cooperation with the CTI

1. What is the problem ?

Environmental sensors are currently not well suited for DGE monitoring:

- scientific sensors are too costly or not available for deep boreholes.
- fracture motion detection puts particular requirements on sensors.
- commercial equipment (e.g. for oil/gas reservoir exploration and monitoring) is not always adequate for water reservoir monitoring

4. Seismometer blocking device

The seismometer is blocked inside the borehole using two deployable fingers that press the steel casing laterally against the borehole. The design is such that the risk of getting stuck in mud or small stones is minimized. Also, a predefined breaking point is foreseen, so that the seismometer can be withdrawn from the borehole by strongly pulling its suspension cable.

2. New deep borehole seismometer

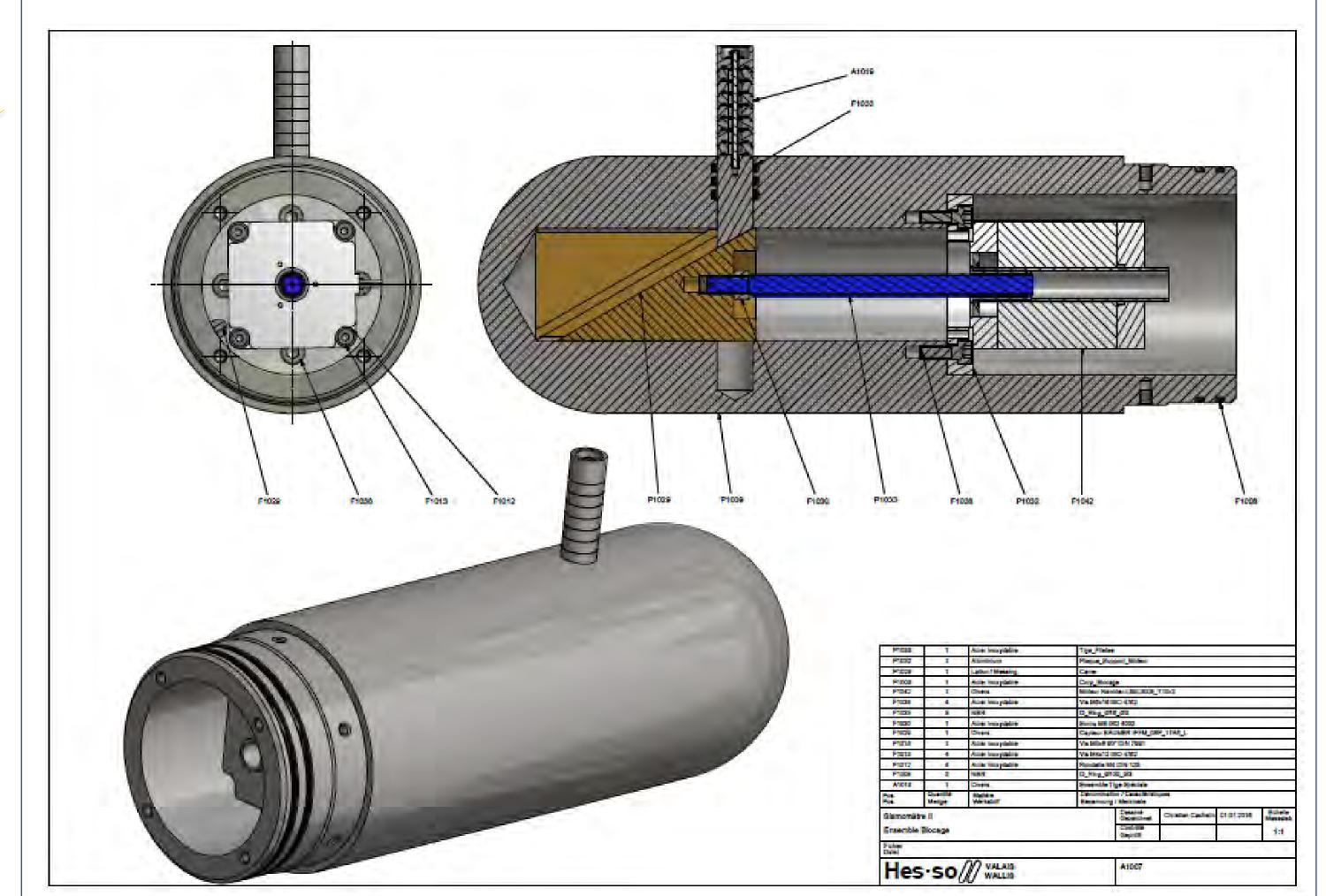
- Monitor induced seismicity close to it's origin
- Performance target: sense microseismic events related to rock fracturing and pressurized water flow
- Extreme environment: 200bar+, 150°C, highly corrosive materials
- High temperature tolerant sensor front end with acquisition electronics
- Geophone sensors in three axes
- Capability to measure inside up to 30° inclination borehole
- Mechanically stiff mounting for large bandwidth acquisition up to 400sps.
- Electronic sensitivity enhancement by active termination (negative impedance conversion)

3. Electronics compartment

The electronics of the seismometer comprise

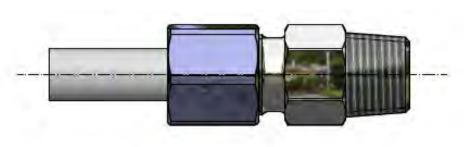
- Three channel active termination circuits and A/D conversion
- Preprocessing of data (filtering) implemented in an FPGA
- Serial communication interface to the cable, capable of transmitting over long distance.



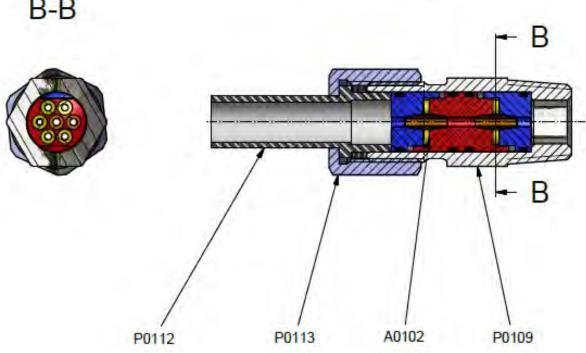


5. High pressure compatibility

The seismometer casing withstands high pressures by its circular form. Inside, ambiant pressure as on surface is maintained in the sensor and electronics compartments. Cable pass-throughs are specifically designed to accommodate the pressure difference and are water proof.



- Power supply circuits and housekeeping sensors
- Two motor controllers for the blocking devices



6. Installation tripod

The seismometer is deployed using a tripod hoisting assembly that can be rapidly installed and removed from the borehole.

